Hand2Note Pro.Tools



Description of HUD For PokerMaster noPOPUPs HUD (Dynamic HUD)

Hand2Note Pro.Tools
Professional collection of stats and pop-ups

www.Hand2NoteProTools.com

Skype: Hand2Note.ProTools E-mail: protools@hand2noteprotools.com





Contents

land2Note Pro.Tools: noPOPUPs HUD	
Dynamic Stats	3
Description of HUD	
Changes in the HUD on PreFlop (1st Raise, 3bet and etc.)	
Changes of HUD on PostFlop (PFR, CALLER, 3bet and etc.)	11
HUD with actions of players	15
Post-flop statistics structure	16
Badges	19
Badges in the HUD	19
inks	21
Contacts	21

Hand2Note Pro.Tools

Professional collection of Stats and HUDs



Hand2Note Pro.Tools: noPOPUPs HUD

Dynamic HUD changes depending of the actions at the table

If you use this HUD, you can play without using pop-ups or with a minimum of use.

All the basic preflop and postflop stats will be displayed on the table depending on the players' actions and situations.

HUD is different for players before Hero and after Hero.

Depending of the preflop and postflop actions, additional statistics appear in the HUD.



HUD uses pre-flop flops and post-flop betsizings for a more visual representation of the ranges. (check additional description of badges)

HUD is adapted for players with few hands.

If there are samples - accurate statistics, no samples - total stats.

Video of gameplay with noPOPUPs HUD/Dynamic HUD

https://www.youtube.com/watch?v=YG3xGeGnuV0



Dynamic Stats

HUD is adapted for players with different numbers of hands and preflop and postflop statistics automatically change to more accurate if there are samples.

It is made that in HUD there was that statistics which it is possible to use.

Clarification: No sample = total stats, have samples = more accurate stats.

What does it mean?

Players have different number of hands, there are new players, there are players with whom you often play. And it is important that you can better understand the players and make decisions based on their strategy.

When playing with new players you can use the general game statistics to understand their common game trends, and the players with which you often play can be more accurate statistics about how they split 3bet and calls in position and out of position, as well as how they fold to 3bet.

It is important that with the availability of samples, the statistics in the HUD automatically change to a more accurate one.

Examples: Statistics automatically change when there are samples.

The total 3bet is changed to 3bet in position (3bet IP) or out of position (3bet OOP), after this if there are samples, it changes to statistics, then player 3bet on this position, and after if there are samples, stats changes to Position vs Position statistics.

Total 3bet >> 3bet IP/OOP/ReSteal >> 3bet on Position EP/MP/CO/BTN/SB/BB/Straddle >> 3bet position vs position

Fold to 3bet >> Fold to 3bet IP/OOP/ReSteal >> Fold to 3bet on Position EP/MP/CO/BTN/SB/BB/Straddle >> Fold to 3bet position vs position

Fold Straddle vs BTN:

If there are samples then there will be statistics **Fold Straddle vs BTN**, if no samples then **Fold Straddle vs BTN+CO**

And other stats have same rules for changes from total to detailes stats: : LIMP / ISO Raise / iso3bet / SQZ.

protools@hand2noteprotools.com

skype: Hand2Note.ProTools



Description of HUD

HUD for Hero



CO

Positon of Hero

23 12 4 7

23 - **VPIP**

12 - **PPR**

4 - 3bet

7k - Hands

Main block for all players





28 6 1.9 **21** 2.6k **172**



Position of player

Notes icon

Color marker for player

(You can change / add color in the settings: Configurator/Color markers)

28 6 1.9 21

26 - **VPIP**

6 - **PFR**

1.9 - 3beta

21 - WTSD

2.6k

Hands

172

Stack size in Big Blinds

http://Hand2NoteProTools.com


Pro.Tools – Professional packages for Hand2Note DB.Analysis – Database analysis and players analysis e-mail·



HUD for player before Hero







Block with preflop stats for player before Hero

(Total preflop stats / TOTAL)

#1 Line: PreFlop stats vsLimp

OpenRaise and fold to 3bet when was Limp

#2 Line: PreFlop stats noLimp

OpenRaise and folds to 3bet when NO Limp



25 - isoRaise / Raise with Limp

0 - Fold to iso3bet

17 - Call iso3bet

0 - 4bet vs iso3bet

-- - Fold 5bet



29 - 1stRaise / Raise NO Limp

0 - Fold to 3bet

13 - Call 3bet

0 - 4bet vs 3bet

-- - Fold 5bet



31 **– Limp**

50 - Limp/Fold



14 - Total aggression

Clarification: Stats Call3bet, 4bet, Call4bet, 5bet in the HUD are in ranges form, these are not percentage stats.

e-mail·



HUD for player after Hero







Block with preflop stats for player after Hero (*Total preflop stats / TOTAL*)

19 - CallOpen / ColdCall

1.9 **– 3bet**

-- - Fold to 4bet

0 - Call 4bet

0 **– 5bet**



6 - isoRaise (Raise when was Limp)

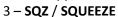
1.3 – iso3bet (3bet when was Limp and isoRaise)

-- - Fold to 4bet after iso3bet

77 – Fold to Steal

The stats show a fold to steal relative to the position of Hero (Player Position vs Position Hero)

This stat appears in the HUD starting with CO



-- - SQZ/Fold / Fold to 4bet after SQZ

30 - Total aggression



e-mail·



Changes in the HUD on PreFlop (1st Raise, 3bet and etc.)

Example HUD when was Limp and after was Raise.





LIMP:

PreFlop and PostFlop stats



PreFlop Stats



PostFlop Stats



21 / 25 / 23 — Total bets Flop / Turn / River

0 / 50 / 0 — Total fold to raise Flop / Turn / River

68 / 65 / 83 — Total folds Flop / Turn / River 3 / 7 / 8 — Total raises Flop / Turn / River


Clarification #1: TOTAL – total postflop stats. Bets, Folds, Raises, Fold to raise FLOP/TURN/RIVER

Clarification #2: If there are samples in this block, then will be statistics for LIMP and LIMP/CALL pots.

Graphical representation of the preflop ranges

Blue range – LIMP (CALL action)

Green – Raise (RAISE action)



Clarification #1: Press to + to see the increased range



Clarification #2: More detailed parameters of the pre-flop ranges display are in the settings Configurator / Preflop Diagram



isoRaise

This block appears when the opponent raises and before it was limped





Preflop statistics for the raise when there was Limp isoRaise Fold 3bet Call 3bet

4bet

Fold 5bet

1st Raise





65 / 40 / 0 33 / 0 / 0

- Total bets Flop / Turn / River as PFR IP/OOP
- Total folds to raise Flop / Turn / River as PFR IP/OOP

Clarification #1: **TOT PFR** total postflop stats for Preflop Raiser IP and OOP.

This stats block appears when there are samples.

Clarification #2: If there are no samples for the Total Stats of the Preflop Raiser IP/OOP then in the HUD will be Total post-flop statistic.



http://Hand2NoteProTools.com

Pro.Tools – Professional packages for Hand2Note DB.Analysis – Database analysis and players analysis

e-mail

Hand2Note ProTools Professional Package

SQZ / SQUEEZE

This block appears when the opponent raises and after him was calls

Blocks with preflop statistics Fold to SQZ as PFR and Fold to SQZ as Caller



HUD also changes in the situations of ISO 3bet, Cold4bet, Fold to cold 4bet and others.



Changes of HUD on PostFlop (PFR, CALLER, 3bet and etc.)

Postflop stats: No samples PFR OOP



Postflop stats: There are samples PFR OOP





Blocks with post-flop statistics





Block with general statistics (If there are no samples)

This unit appears when playing 1vs1 (HU on postflop)

Clarification: Press to + to switch from total to main statistics and back again.







Compact and expanded block with graphical representation of post-flop statistics.





Blocks for Caller IP







Compact and expanded block with graphical representation of post-flop statistics.





Postflop blocks when there was a raise on the flop





HUD with actions of players



Postflop displays a block with the actions of players

X – Check

B – Bet

C - Call

R – Raise



Post-flop statistics structure

The structure of the pop-ups is constructed taking into account the need for compact statistics placement.

The circled stats in the block where there is **+FOLD** or **+BET** means action on the next street.



Example:

aft CHECK - Block of statistics after check on Flop



CBET 80 – Check Flop / BET Turn +BET 99 - Check Flop / Bet Turn / BET River



FOLD **99 – Check Flop / FOLD Turn** +FOLD -- - **Check Flop / Call Turn / FOLD River**

aft CHECK - Block of statistics after the Cbet on Flop and Check on the Turn



BET 0 – Chet Flop / Check Turn / BET River FOLD 99 - Check Flop / Check Turn / FOLD River

Hand2Note Pro.Tools

Professional collection of Stats and HUDs







4 – RAISE Flop


-- - Raise Flop / BET Turn



46 – **BET Flop**

50 – Bet Flop /BET Turn

99 - Bet Flop /Bet Turn / BET River



0 - Call Cbet Flop / BET Turn

-- - Call Cbet Flop / Bet Turn / BET River



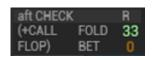
29 - Check Flop / FOLD Turn

50 - Check Flop / Call Turn / FOLD River



29 - Check Flop / BET Turn

0 - Check Flop / Bet Turn / BET River



33 – Call Flop / Check Turn / FOLD River

0 - Call Flop / Check Turn / BET River





17 - RAISE Flop

99 - Raise Flop / BET Turn



0 - Call Cbet Flop / RAISE Turn

-- - Call Cbet Flop / Raise TURN / BET River



50 - Check Flop / BET Turn

43 - Check Flop / Bet Turn / BET River

0 - Check Flop / Bet Turn / FOLD River



50 - Check Flop / FOLD Turn

0 - Check Flop / Call Turn / FOLD River



33 – Call Chet Flop / Check Turn / BET River

-- - Call Cbet Flop / Check Turn / FOLD River



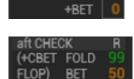








aft CHECK



CBET



-- - Call Raise Flop / FOLD Turn

50 - FOLD DONK Flop

-- - Call Donk Flop / Fold Turn

-- - Check Flop / FOLD Turn

-- - Check Flop / Call Turn / FOLD River

67 - Check Flop / CBET Turn

0 - Check Flop / Cbet Turn/ BET River

99 - Cbet Flop / Check Turn / FOLD River

50 – Cbet Flop / Check Turn / BET River

e-mail:



Badges

The badges are the icons that appear in the HUD when there is a certain leak in the game.

They help less to use the pop-ups and it's better to see when the opponent has folds or has no folds more often.

Badges for PreFlop

1st Raise

Fold to 3bet

CallOpen

4bet

Fold 4bet

Fold 5bet

and others.

Badges for PostFlop

SingleRaisedPots (SRP)

3bet pots

4bet pots

BetSizes

PreFlop

PostFlop

Badges in the HUD

The Pro. Tools collection uses <u>positional placement</u> of badges with dynamic HUD changes.

This means that the badges will appear on the players in the HUD depending on the preflop, flop, turn and river actions.

Example: an opponent made a 3bet, you called and your opponent post-flop will have badges, which correspond only to the game in 3bet pots.

(in position or without position).

Description of the preflop and postflop badges on the site and in the folder on the desktop after installing of Pro. Tools package.

Description post-flop badges with recommended post-flop betting in the folder on the desktop after installing the Pro. Tools collection or you can request in skype.



FTRFVRTX1RX1DCXF Postflop in SingleRaisedPots PostFlop in 3bet pots

> Clarification: Badges circled in red correspond to 3bet pots (3bet or Call3bet)







<u>Links</u>

Site: www.hand2noteprotools.com

Download package/Update:

http://hand2noteprotools.com/index.php?route=account/download

Help/Setup:

http://hand2noteprotools.com/helpdesk

Ask question (Web form):

http://hand2noteprotools.com/index.php?route=information/contact

YouTube Channel: https://www.youtube.com/channel/UCKBTDLVbluTEg2HEo8CqHlw

Contacts

e-mail: protools@hand2noteprotools.com

skype: Hand2Note.ProTools

e-mail: